

Multi-Channel Mux/Demux Module 100 GHz Spacing



Key Features • Low insertion loss

- Exceptional reliability and environmental stability
- Low polarization dependent loss (PDL)
- Flat and wide passband
- High demux channel isolation
- · Customizable with tap and multi-channel or band capabilities

Applications

- Access/enterprise networks
- Metro networks
- Long haul networks
- Denser channel plans (50 GHz when used in conjunction with an optical frequency interleaver)
- Test bench/systems

Compliance

Telcordia GR-1221

JDSU multi-channel multiplexer/demultiplexer (mux/demux) modules are available on ITU channel spacings of 200, 100, and 50 GHz, as well as on bands of ITU channels.

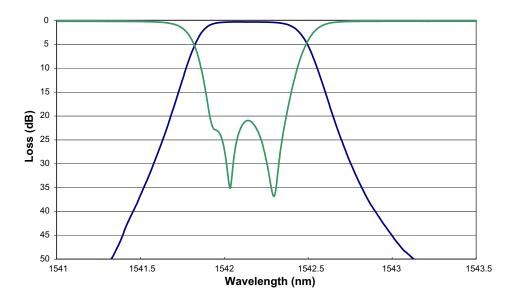
Manufactured using laser welding technology, the integrated mux/demux module components exceed Telcordia GR-1221 requirements. The modules, themselves, demonstrate low loss, temperature insensitivity, and reliable performance in any system application.

Fixed mux/demux modules offer low-cost wavelength management solutions that are suitable for long haul, metro, and access applications. Easily customizable, these devices are configured by number of channels for any customer-specific channel plan.

Packaging options include fiber type, connectors, footprint, and integration of taps and detectors for a complete dense wavelength division multiplexing (DWDM) solution.

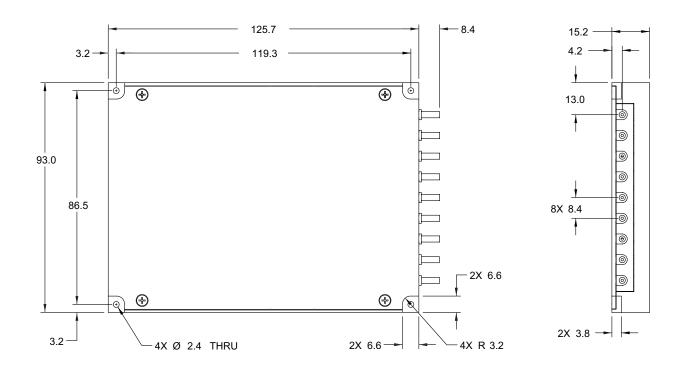
Established volume capability and proven experience in customizing fiberoptic components and modules make JDSU the supplier of choice.

100 GHz Coupler Spectral Plot



Dimensions Diagram

(Specifications in mm unless otherwise noted.)



3

Specifications

Parameter		4 Ch	8 Ch	16 Ch
Wavelength range		C or L band ITU channels 186.6 to 196.1 THz		
Passband	Minimum	12.5 GHz (≈ ± 0.10 nm)		
Passband ripple	Maximum	0.35 dB	0.35 dB	0.35 dB
Insertion loss ^{1,2}	Maximum	2.0 dB	3.2 dB	4.4 dB
Isolation (adjacent channel) ³	Minimum	25 dB	25 dB	25 dB
Isolation (non-adjacent channel) ³	Minimum	50 dB	50 dB	50 dB
Return loss	Minimum	45 dB	45 dB	45 dB
Directivity	Minimum	50 dB	50 dB	50 dB
Polarization dependent loss	Maximum	0.2 dB	0.2 dB	0.2 dB
Polarization mode dispersion	Maximum	0.15 ps	0.15 ps	0.15 ps
Optical power handling	Maximum	1 W	1 W	1 W
Operating temperature range		0 to 70 °C		
Storage temperature range		-40 to 85 °C		
Fiber type		9/125/900 μm fiber		
Pigtail length		1.0 ± 0.1 m		
Package size (L x W x H)		125.7 x 93.0 x 9.9 mm	125.7 x 93.0 x 9.9 mm	125.7 x 93.0 x 15.2 mm

1. Losses include one connector.

2. Losses are for demultiplexers; multiplexer losses are 0.3 dB lower (i.e. 4 Ch Mux loss is 2.3 dB). If no connector option is selected, the maximum loss should be 0.2 dB lower.

3. Isolation values stated are for demultiplexers only.

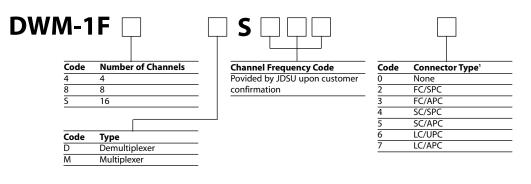


MULTI-CHANNEL MUX/DEMUX MODULE 100 GHZ SPACING

Ordering Information

For more information on this or other products and their availability, please contact your local JDSU account manager or JDSU directly at 1-800-498-JDSU (5378) in North America and +800-5378-JDSU worldwide or via e-mail at customer.service@jdsu.com.

Sample: DWM-1F4DS2724



1. Other connectors available upon request.

Telcordia is a registered trademark of Telcordia Technologies Incorporated.

All statements, technical information and recommendations related to the products herein are based upon information believed to be reliable or accurate. However, the accuracy or completeness thereof is not guaranteed, and no responsibility is assumed for any inaccuracies. The user assumes all risks and liability whatsoever in connection with the use of a product or its application. JDSU reserves the right to change at any time without notice the design, specifications, function, fit or form of its products described herein, including withdrawal at any time of a product offered for sale herein. JDSU makes no representations that the products herein are free from any intellectual property claims of others. Please contact JDSU for more information. JDSU and the JDSU logo are trademarks of JDS Uniphase Corporation. Other trademarks are the property of their respective holders. ©2006 JDS Uniphase Corporation. All rights reserved. 21021908 Rev. 003 02/06 DWM100.DS.CC.AE